GODREJ NIRVAAN THANE EXTENSION



The project is registered as Godrej Nirvaan under MahaRERA No. P51700022148 available at http://maharera.mahaonline.gov.in The project is being developed by "Prakhhyat Dwellings LLP" in which Godrej Properties Limited is a partner.







SPANNING 122 YEARS

Godrej Properties brings the Godrej Group philosophy of innovation, sustainability, and excellence to the real estate industry. Each Godrej Properties development combines a 122–year legacy of excellence and trust with a commitment to cutting-edge design and technology.

In recent years, Godrej Properties has received over 200 awards and recognitions, including 'The Premium Real Estate Company of the Year 2017' at Corporate Livewire Awards , 'Professional Excellence in Real Estate ' at the ABP News Real Estate Awards 2016, 'Real Estate Company of the Year' at the Construction Week India Awards 2015, 'Most Reliable Builder' at the CNBC Awaaz Real Estate Awards 2014 and the 'Innovation Leader in Real Estate' at the NDTV Property Awards 2014.

IN THE LAST 5 YEARS, GODREJ PROPERTIES HAS RECEIVED OVER 200 AWARDS & RECOGNITIONS

BEST REAL ESTATE BRAND

THE ECONOMIC TIMES 2018

REAL ESTATE

COMPANY

OF THE YEAR

8TH ANNUAL CONSTRUCTION
WEEK INDIA AWARDS

BUILDER OF THE YEAR

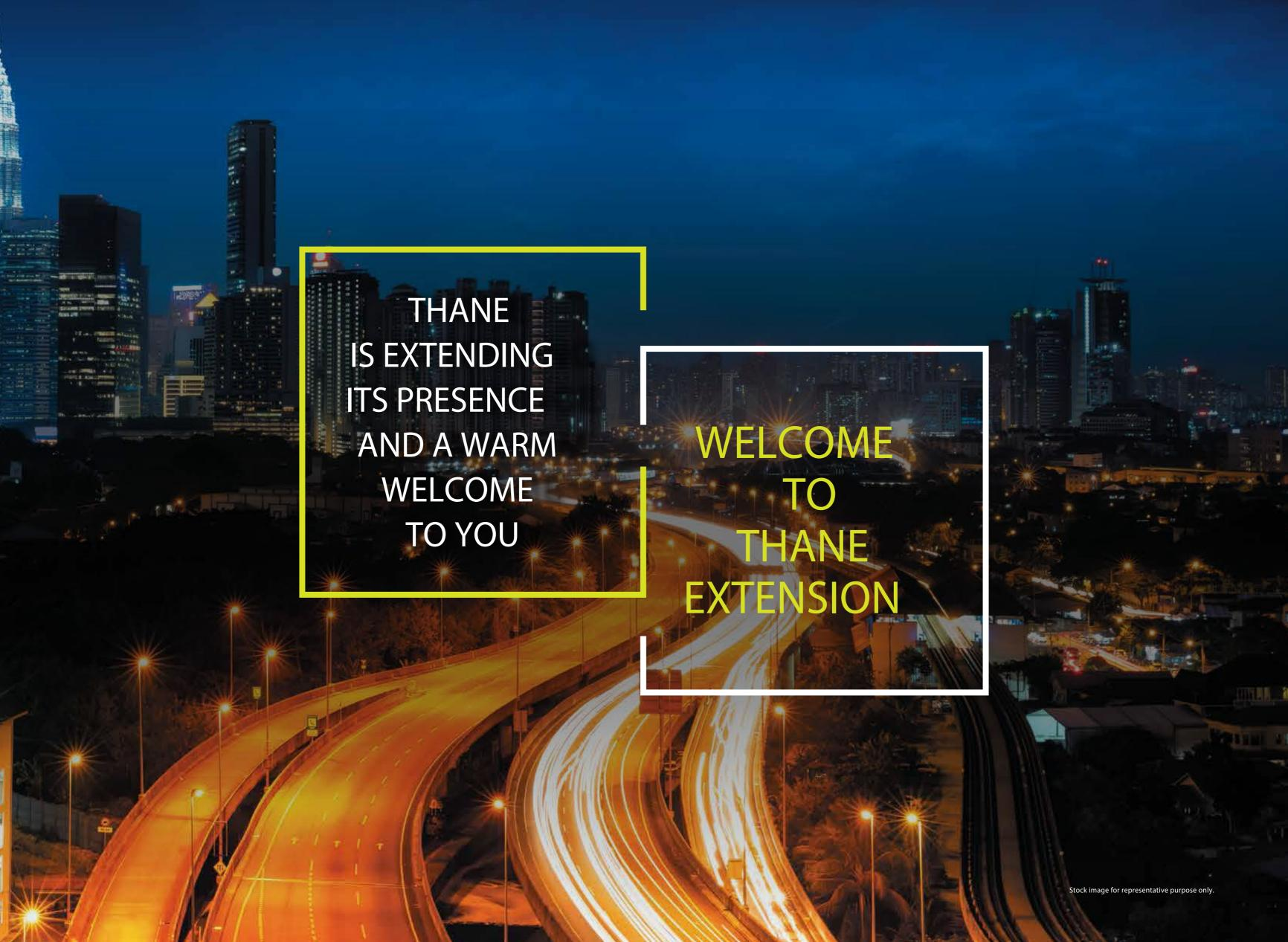
CNBC-AWAAZ REAL ESTATE AWARDS 2018

INDIA'S TOP BUILDERS

CONSTRUCTION WORLD ARCHITECT AND BUILDER (CWAB) AWARDS 2018

GOLDEN PEACOCK
NATIONAL QUALITY
AWARD

INSTITUTE OF DIRECTORS 27 TH WORLD CONGRESS ON BUSINESS EXCELLENCE AND INNOVATION 2017





THANE EXTENSION – A GROWING RESIDENTIAL HUB

Source:- Liases Foras

Over the last

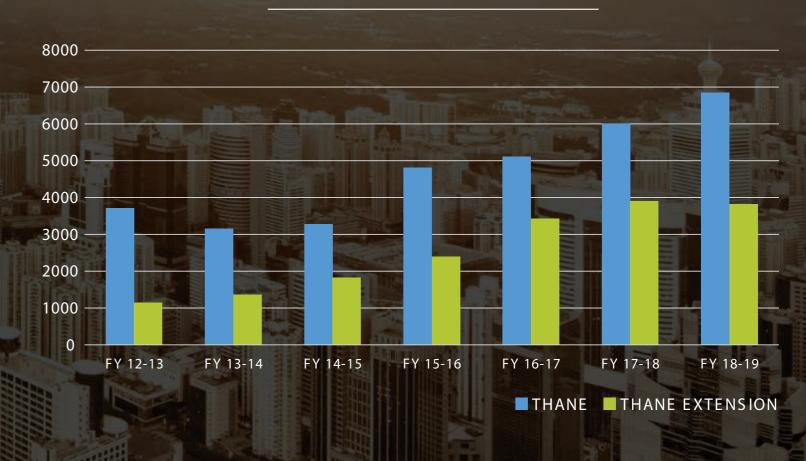
6 Years

percentage growth in apartments bought



Thane extension has retained a CAGR of greater than 20% in the past 5 years

APARTMENTS BOUGHT



WITNESS THE BIRTH OF THE HUB OF THE FUTURE: THANE EXTENSION

UPCOMING METRO LINE 5

IMPROVED CONNECTIVITY TO THANE

Metro line 5 will run from

Thane to Kalyan,

through Bhiwandi.

MMRDA on 7 th August 2019 announced the construction of Metro line 5 to start post monsoon. #

Kasarwadavli
Kapurbawadi
Wadala
Kalyan
Dombivli MIDC
Taloja

Metro Line 5 will be connected with

https://indianexpress.com/article/cities/mumbai/mumbai-thane-bhiwandi-kalyan-metro-construction-start-after-monsoon-5884119/ https://mmrda.maharashtra.gov.in/metro-line-5#

*https://www.moneylife.in/article/maharashtra-clears-three-new-metro-routes-worth-rs24000-crore-for-mumbai/57748.htm

THANE-DOMBIVLI

BRIDGE*

The 980-metre-long-bridge

is proposed to reduce travel time

from Mankoli to Dombivili to

5 minutes.

8 LANE 126 KM LONG

VIRAR ALIBAUG CORRIDOR

MMRDA has planned a

126 km long, 8 lane,

Virar – Alibaug corridor which will connect several critical towns such as

Virar, Panvel, Bhiwandi, Kalyan, Pen, Uran and Alibaug.

THE KALYAN

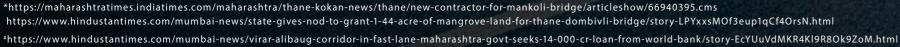
BUSINESS DISTRICT

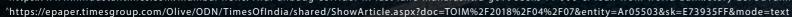
The project will come up with the South Korean government's assistance and will be completed by 2028 with an investment of

`56,676-crore.

Over 330 hectares

of land have been earmarked for this project.

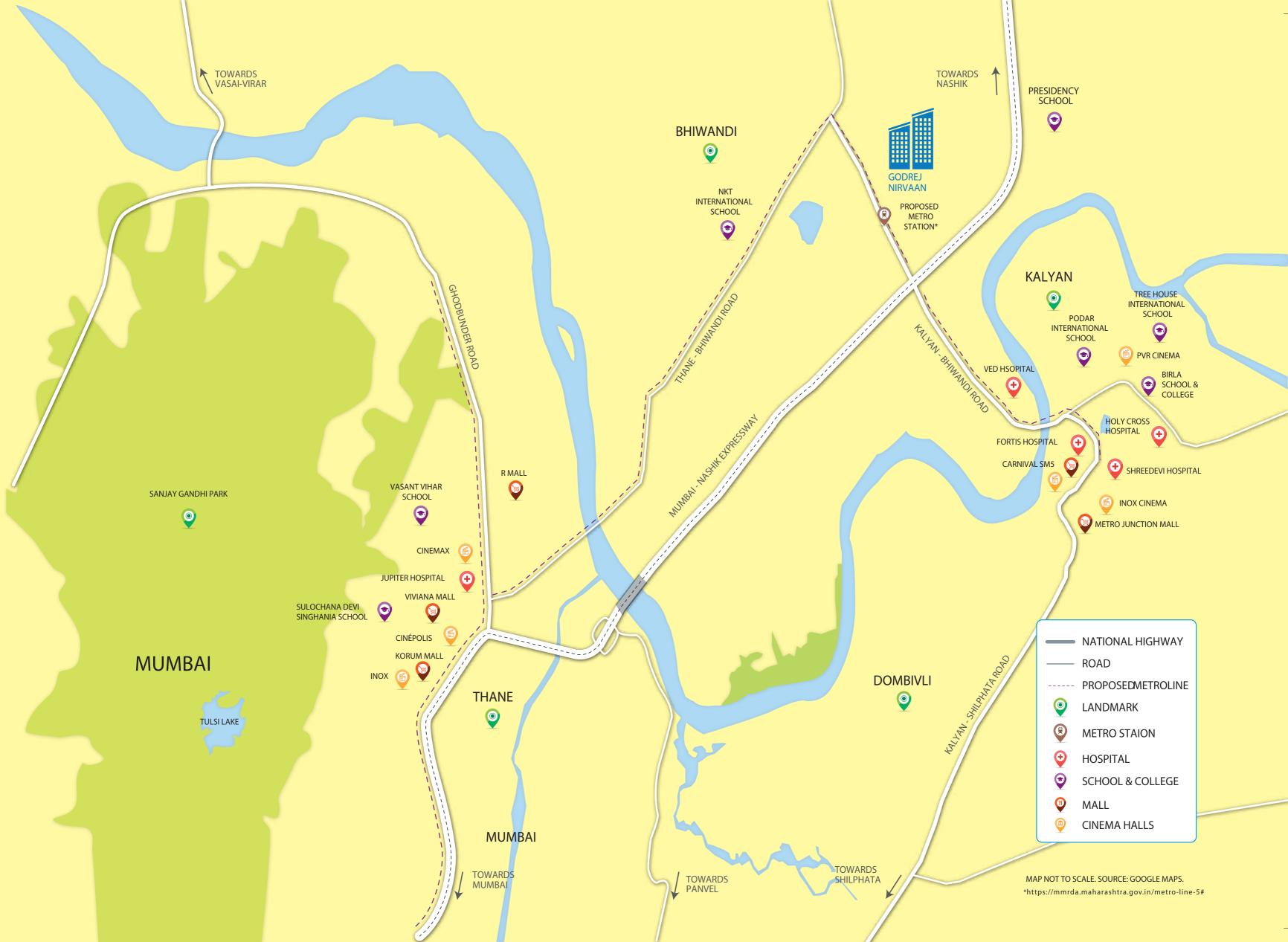












CONNECT WITH THE WORLD

Source: Google Maps. Travel time basis normal traffic conditions. *https://mmrda.maharashtra.gov.in/metro-line-5#

**https://economictimes.indiatimes.com/news/politics-and-nation/pm-narendra-modi-lays-foundation-stone-of-navi-mumbai-international-airport/articleshow/62970239.cms



Stock image for representative purpose only.

Airport**

Holy Cross Hospital 15 Mins

All Saints High School 18 Mins

Viviana Mall

25 Mins


25 Mins

Korum Mall 25 Mins

45 Mins








CONVENIENCE ZONE WITH 24x7 CONCIERGE SERVICE

We understand how occupied you are with your busy lives, hence we offer you all the conveniences at your doorstep.

- Convenience Store
- Shuttle Service
- Pharmacy
- ATM
- Retail Outlet





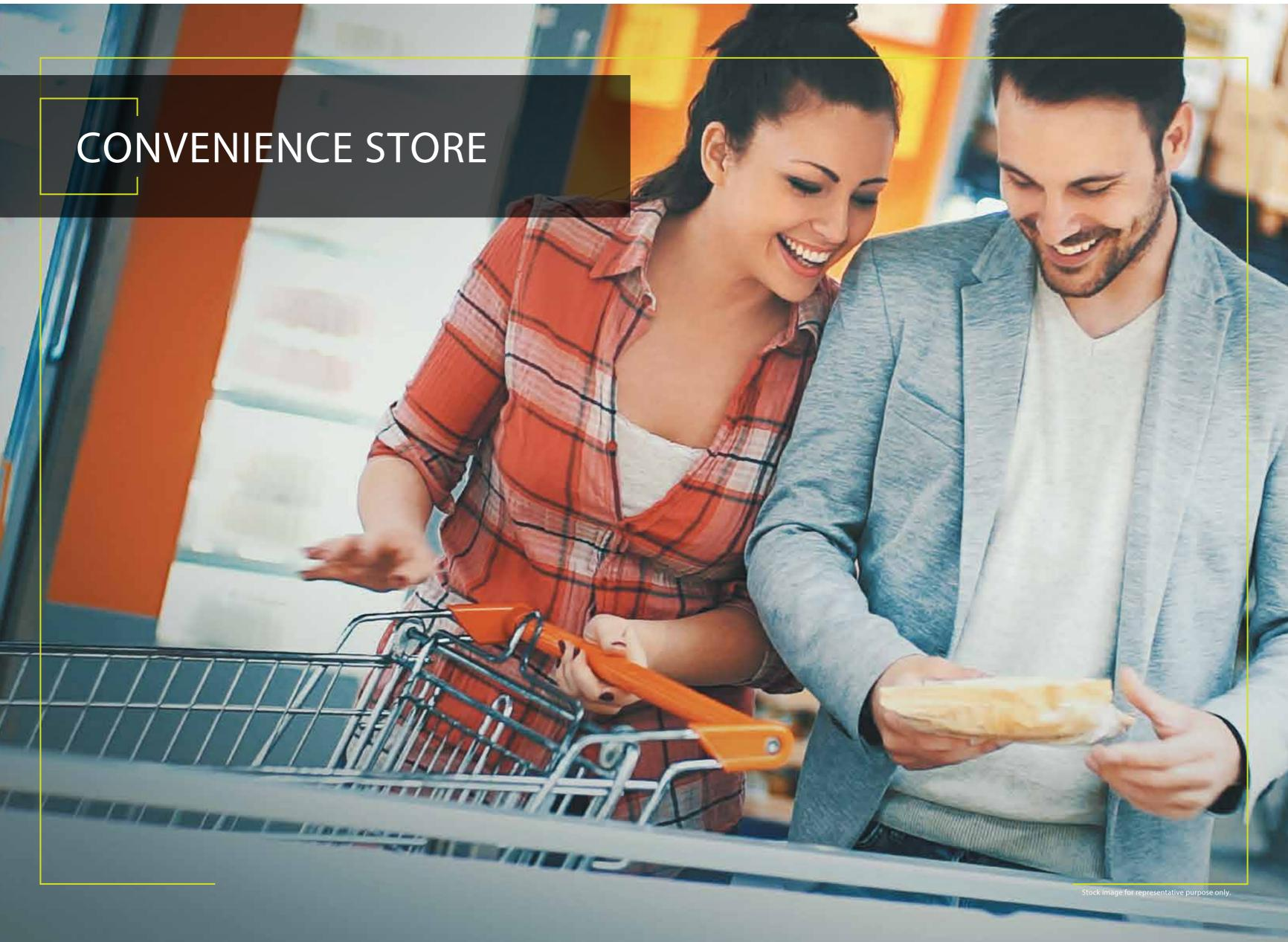


24x7 CONCIERGE SERVICE

- Bill Payment Service
- Visa and Travel Ticket Booking
- Entertainment/Events
- Banking Services
- Gifting Services
- Pest Control
- Courier Services
- Handy Man Services

The following Services shall be on "No charge" basis. No Charge means the Service Provider shall NOT charge any money for the Services (as mentioned above) rendered by them to the flat purchasers of the Client. The flat purchasers need to pay only for the actual cost of the service availed (E.g. Actual price of movie ticke t, Utility Bill amount, etc.) No transportation/incidental expenses are charged for the Services rendered.

[Subject to Availability of the tickets/services & also depending on the acceptable mode of payment]













SPORTS ZONE

Your entire family will live the high-spirited life with sporting activities for every member.


- Futsal Court
- Tennis Court
- Gym
- Jogging/Walking Track
- Half Olympic Size Swimming Pool
- Badminton Court
- Skating Bowl

- Box Cricket
- Life Size Chess Board
- Multipurpose Play Court
- Cross Fit Outdoor Fitness Area
- Board Games Area
- Indoor Games Room

















KIDS' ZONE

With open spaces and a lot of running around, childhood here will be as it is supposed to be.

- Swimming Pool for Kids
- Surface Painting Area
- Kids' Play Zone
- Crèche
- Interactive Fountain for Kids
- Tree House with Slides and Hammocks
- Sand Pits for Kids
- Toddlers' Play Area
- Baby Play Zone















WELLNESS ZONE

Relax and take in the radiance of the setting sun as you meditate amidst the greens; and laugh away your worries at the laughter park.

- Yoga Garden
- Senior Citizen Area with Reflexology Walkway
- Music Garden
- Meditation Garden with Laughter Therapy Park
- Open Lawn with Fragrance Court

- Bio Pool
- Organic Plantation Area
- Library
- Pet Water Zone
- Pet Park











FESTIVE ZONE

Be the perfect host for your guests with the right settings for social gatherings.


- Open Party Lawn
- Pool side Party deck with Barbeque Counter
- Multipurpose Hall
- Café Style Seating Area
- Barbeque Counter
- Feature Pavilion with Seating
- Community Style Seating Area












SKY ZONE

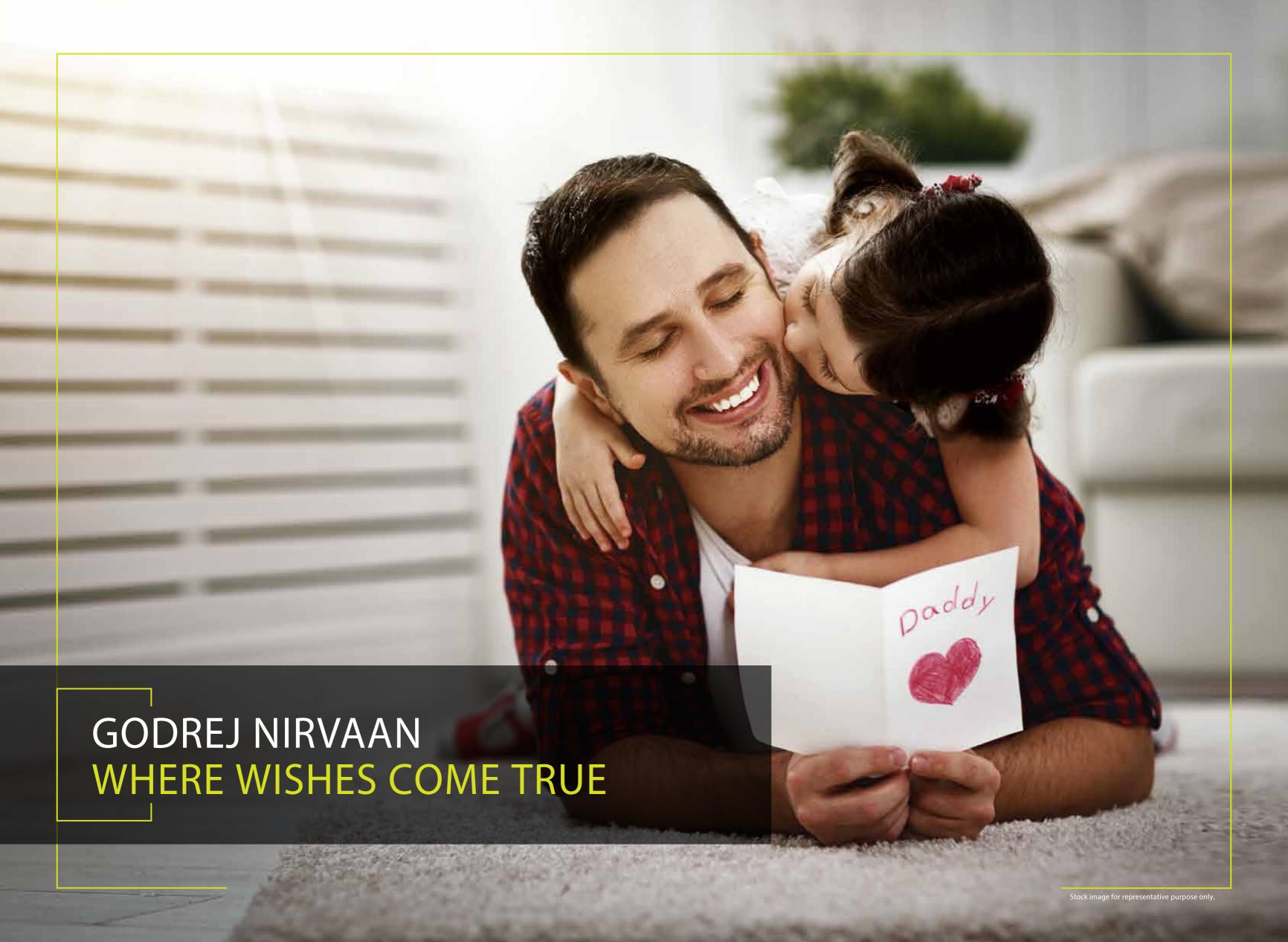
Meditate at sunrise, party under the moon, spend some time at the sky zone.

- Star Gazing Deck
- Sky Meditation Pavilion
- Sky Gym
- Sky-Seating Lounge
















FLOOR PLANS Stock image for representative purpose only.

PASSAGE LIFT [:] KITCHEN 3.35 X 1.98 11'0" X 6'6" PASSAGE FOYER 2.10 X 1.22 6'11" X 4'0" FOYER 2.10 X 1.22 6'11" X 4'0" LIVING / DINING 3.05 X 5.33 10'0" X 17'6"



The furniture, decorative items, etc. shown in the plan are only suggested and the same are not intended or obligated to be provided as per specifications and/or service in the flat/unit and does not form part of the stan dards pecifications. 1 Sq m = 10. 764 Sq ft.

GODREJ NIRVAAN THANE EXTENSIO N

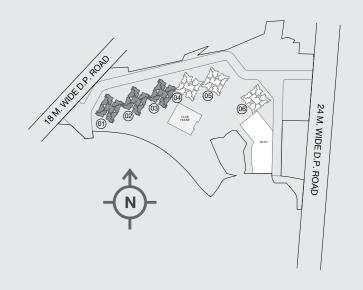
TOWER - 2 TYP ICA L FL OOR PLA N

FLOO R

1ST TO 7 TH, 9TH TO 12 TH,

14[™] TO 17 [™],

19TH TO 21 ST





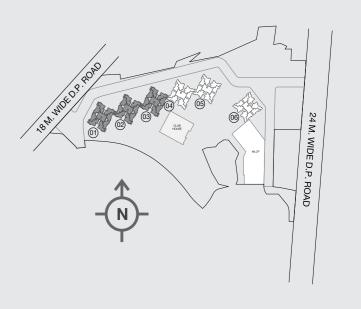
LIVING / DINING 3.05 X 5.33 10'0" X 17'6" REFUGE PASSAGE ӹ LIFT ı PASSAGE LIVING / DINING 3.05 X 5.33 10'0" X 17'6"

N

GODREJ NIRVAAN THANE EXTENSIO N



FLOO R 8TH, 13 TH, 18 TH





01) 04 PASSAGE BEDROOM 3.71 X 2.87 12'2" X 9'5" ___ LIFT UTILITY 2.72 X 1.10 8'11" X 3'7" LIFT LIFT BEDROOM 3.71 X 2.87 12'2" X 9'5" PASSAGE 2.38 X 1.05 7'10" X 3'5" 05 PASSAGE

GODREJ NIRVAAN THANE EXTENSIO

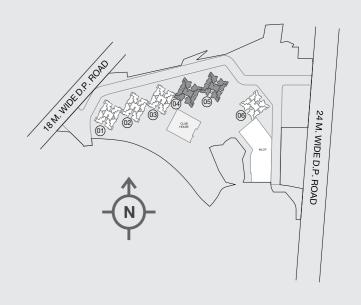
TOWER-4, 5 TYP ICA L FL OOR PLA N

FLOO R

1ST TO 7TH, 9TH TO 12TH,

14TH TO 17TH,

19TH TO 21ST





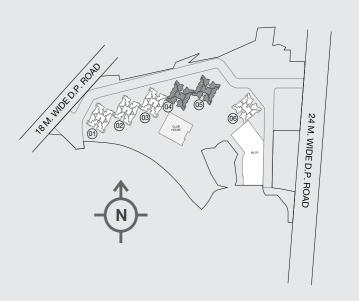
REFUGE PASSAGE

The furniture, decorative items, etc. shown in the plan are only suggested and the same are not intended or obligated to be provided as per specifications and/or service in the flat/unit and does not form part of the estandard specifications. 1 Sq m = 10. 764 Sq ft.

GODREJ NIRVAAN THANE EXTENSIO N



FLOO R 8TH, 13TH, 18TH





04 PASSAGE 0 LIFT LIFT BEDROOM 3.71 X 2.87 12'2" X 9'5" 08) 05 PASSAGE LIVING / DINING 5.44 X 3.05 17'10" X 10'0"

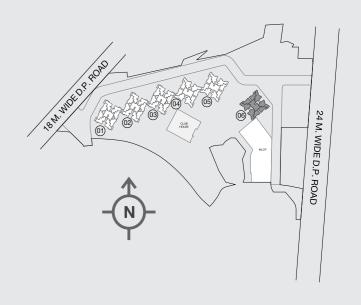
GODREJ NIRVAAN THANE EXTENSIO

TOWER- 6 TYP ICA L FL OOR PLA N

1ST TO 7TH, 9TH TO 12TH, 14TH TO 17TH,

FLOO R

19TH TO 21ST





N

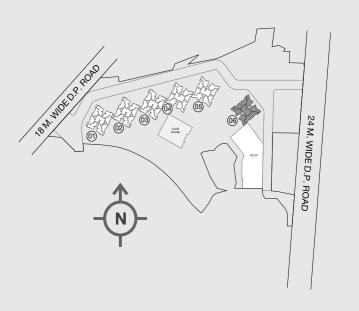
N

The furniture, decora tive items, etc. shown in the plan are only suggested and the same are not intended or obligated to be provided as per specifications and/or service in the fl at/unit and does not form part of the estan dard specifications. 1 Sq m = 10. 764 Sq ft.

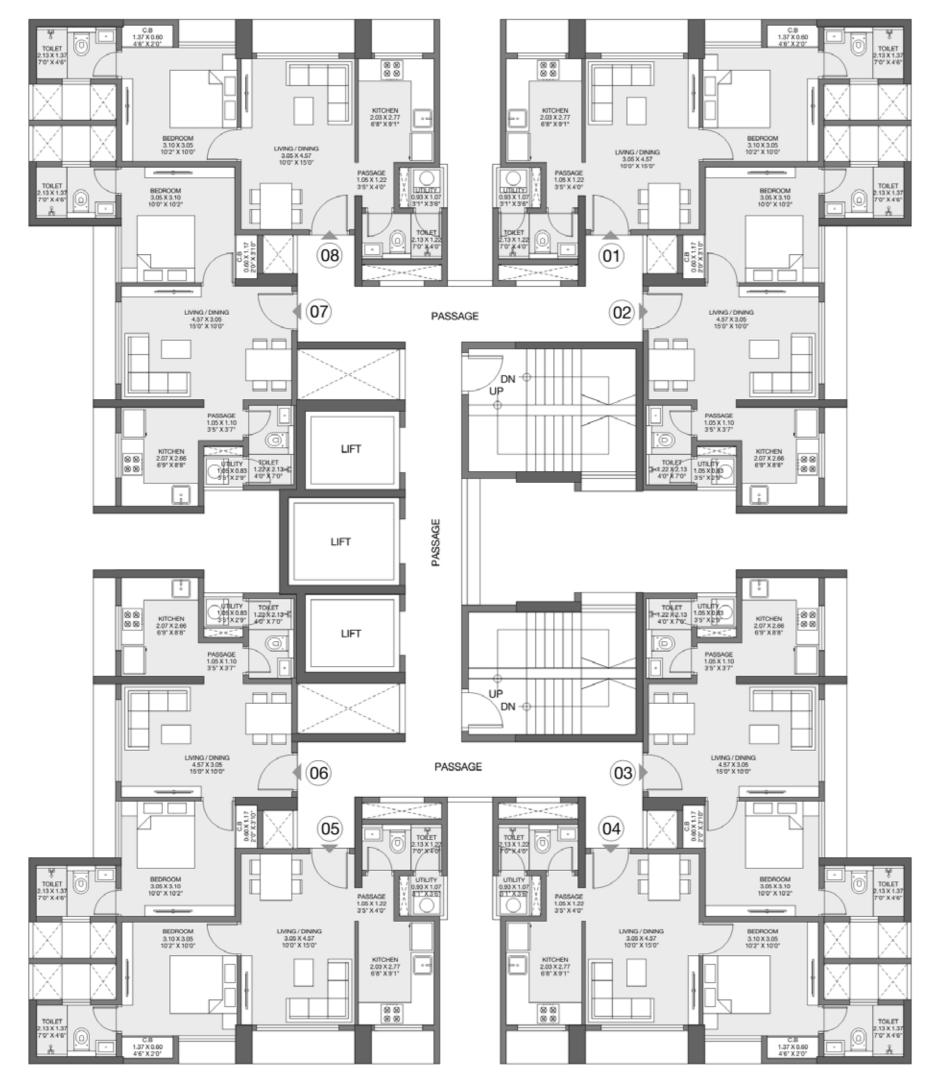
GODREJ NIRVAAN THANE EXTENSIO N



FLOO R 8TH, 13TH, 18TH









The furniture decorative item, etc. shown in the plan area only suggested and the same are not intended or obligated to be provided as specifications and/or service in the flat unit and does not form part of the standard specification. 1 SQ.M= 10.764 SQ.Ft

GODREJ NIRVAAN THANE EXTENSION

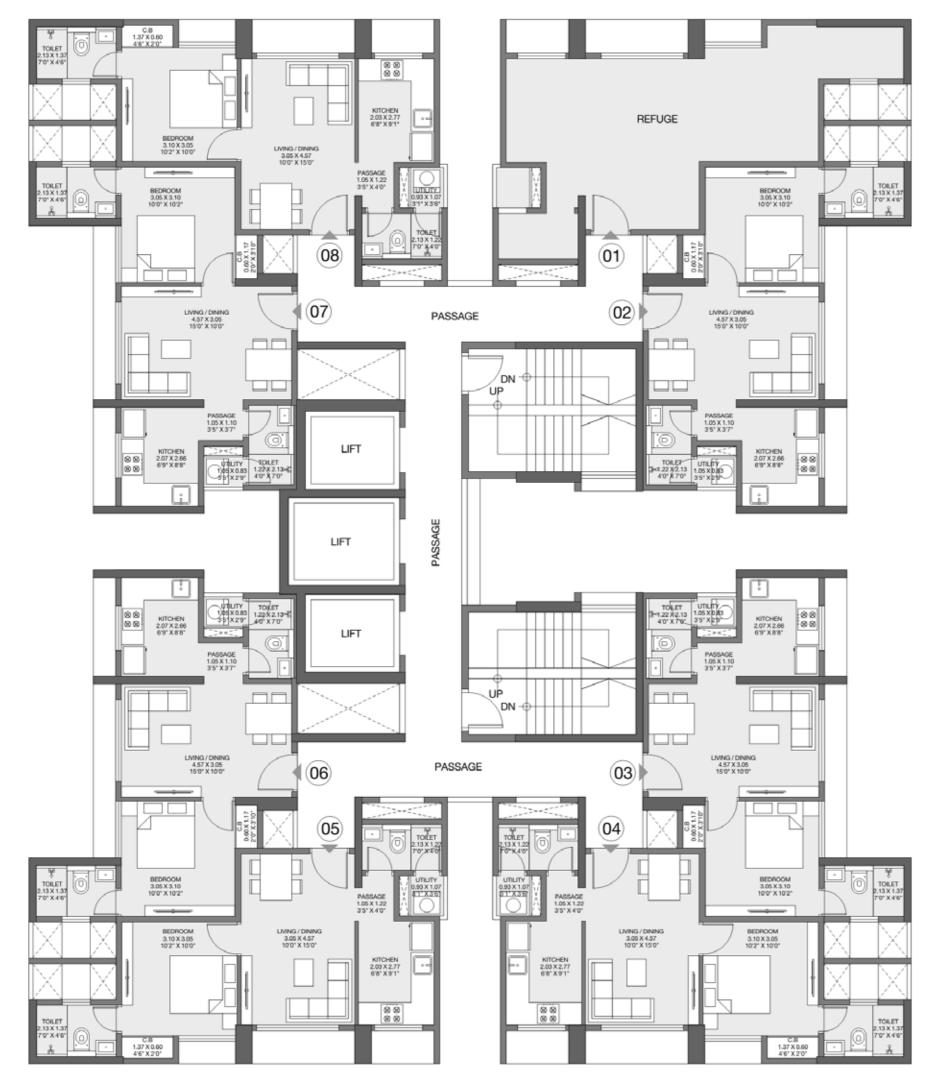
TOWER 1,3

TYPICAL FLOOR PLAN

FLOOR:-1st to 7th, 9th to 12th, 14th to 17th, 19th to 21st









The furniture decorative item, etc. shown in the plan area only suggested and the same are not intended or obligated to be provided as specifications and/or service in the flat unit and does not form part of the standard specification. 1 SQ.M= 10.764 SQ.Ft

GODREJ NIRVAAN THANE EXTENSION

TOWER 1,3

REFUGE FLOOR PLAN

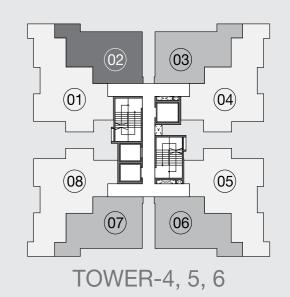
FLOOR:-8th,13th &18th

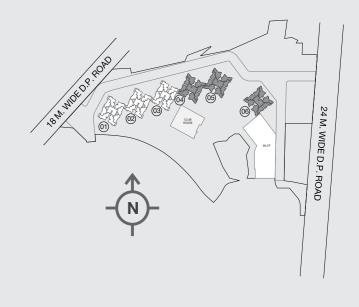




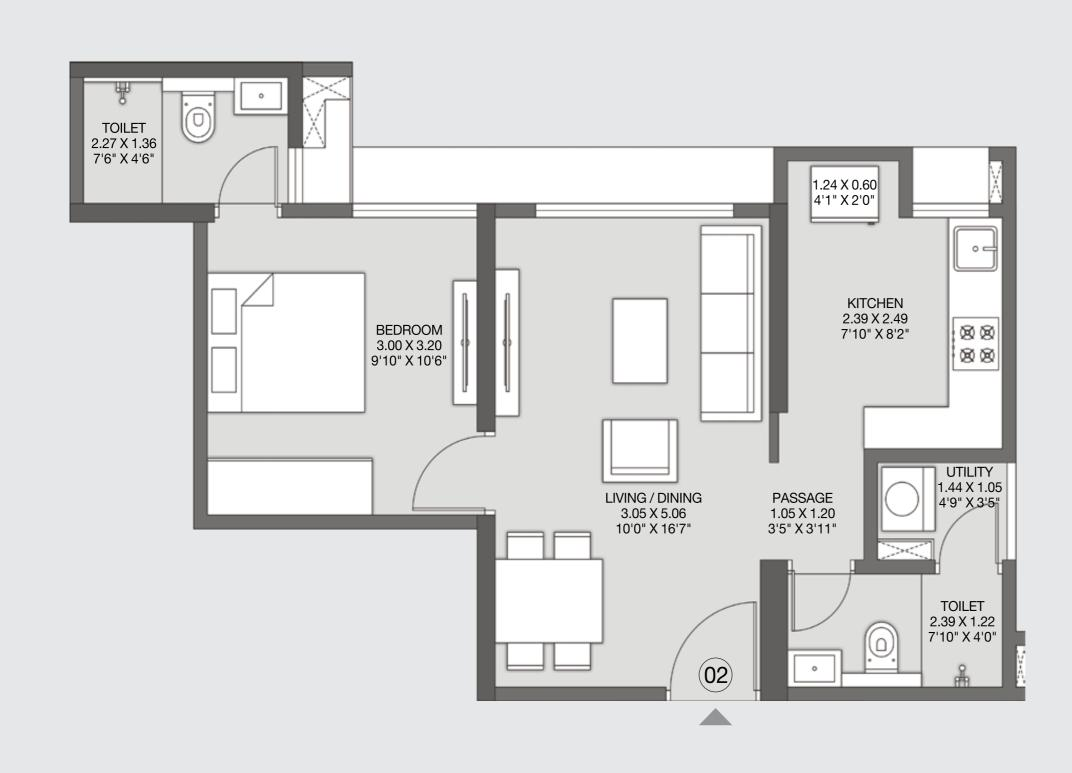
UNIT PLANS Stock image for representative purpose only.



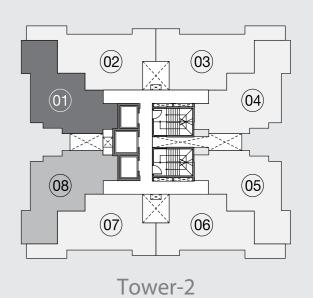


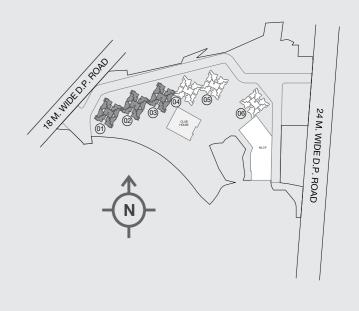




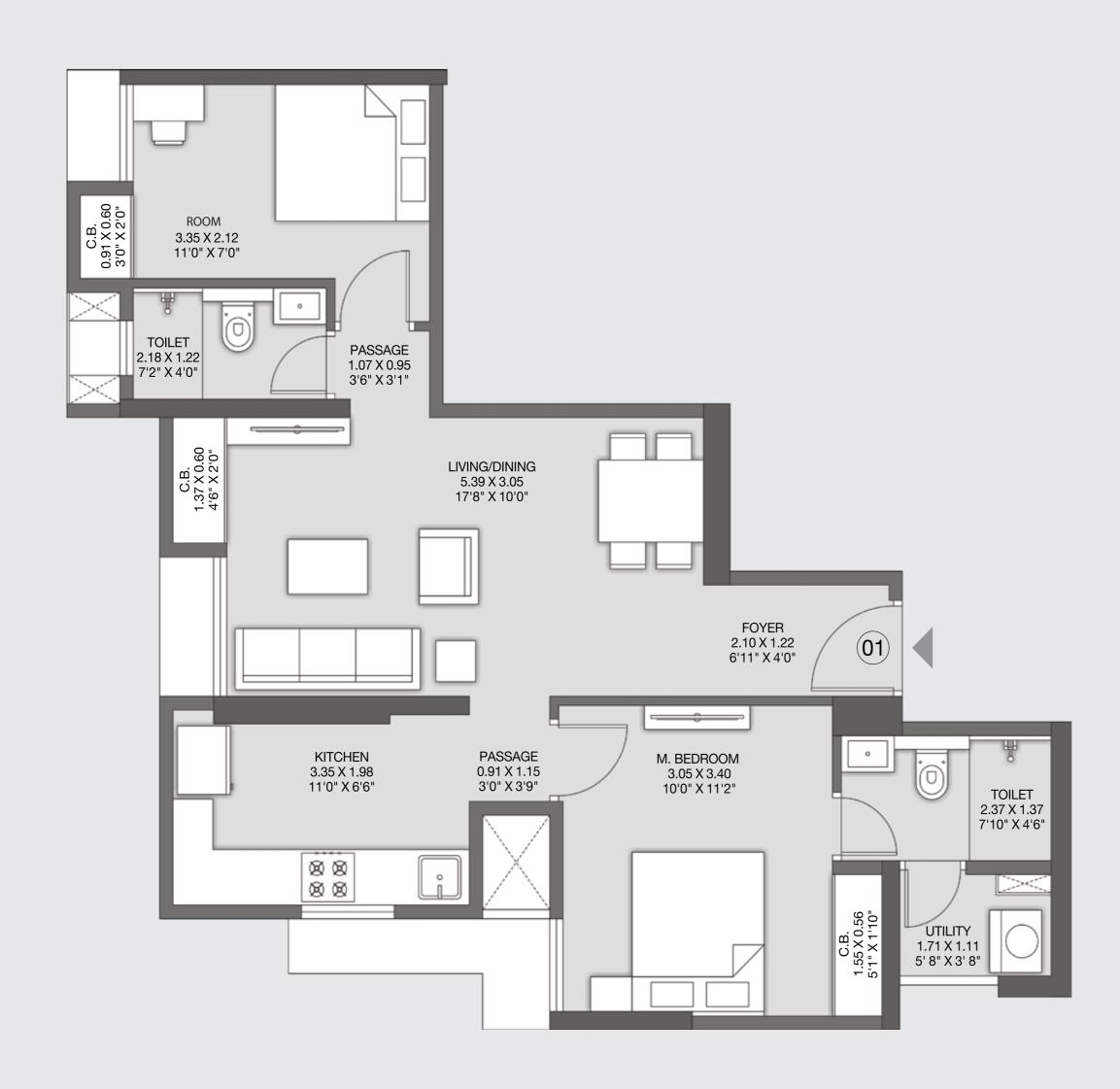


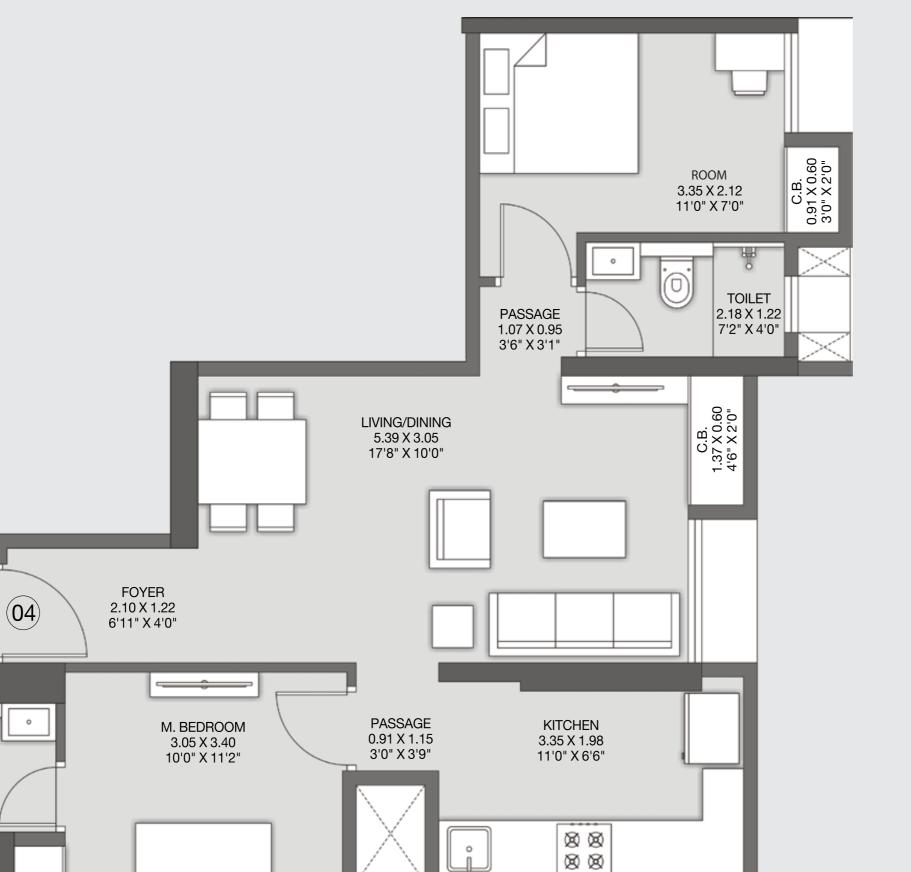




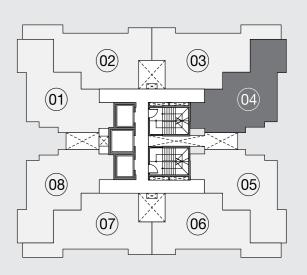




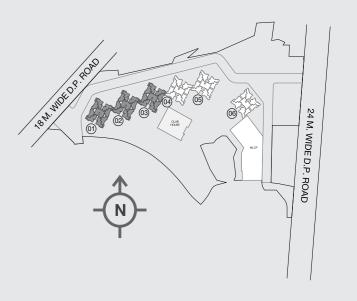








Tower-2



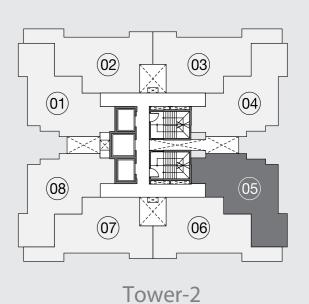


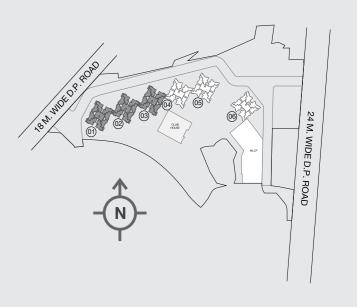
0

UTILITY 1.71 X 1.11 5' 8" X 3' 8" C.B. 1.55 X 0.56 5'1" X 1'10"

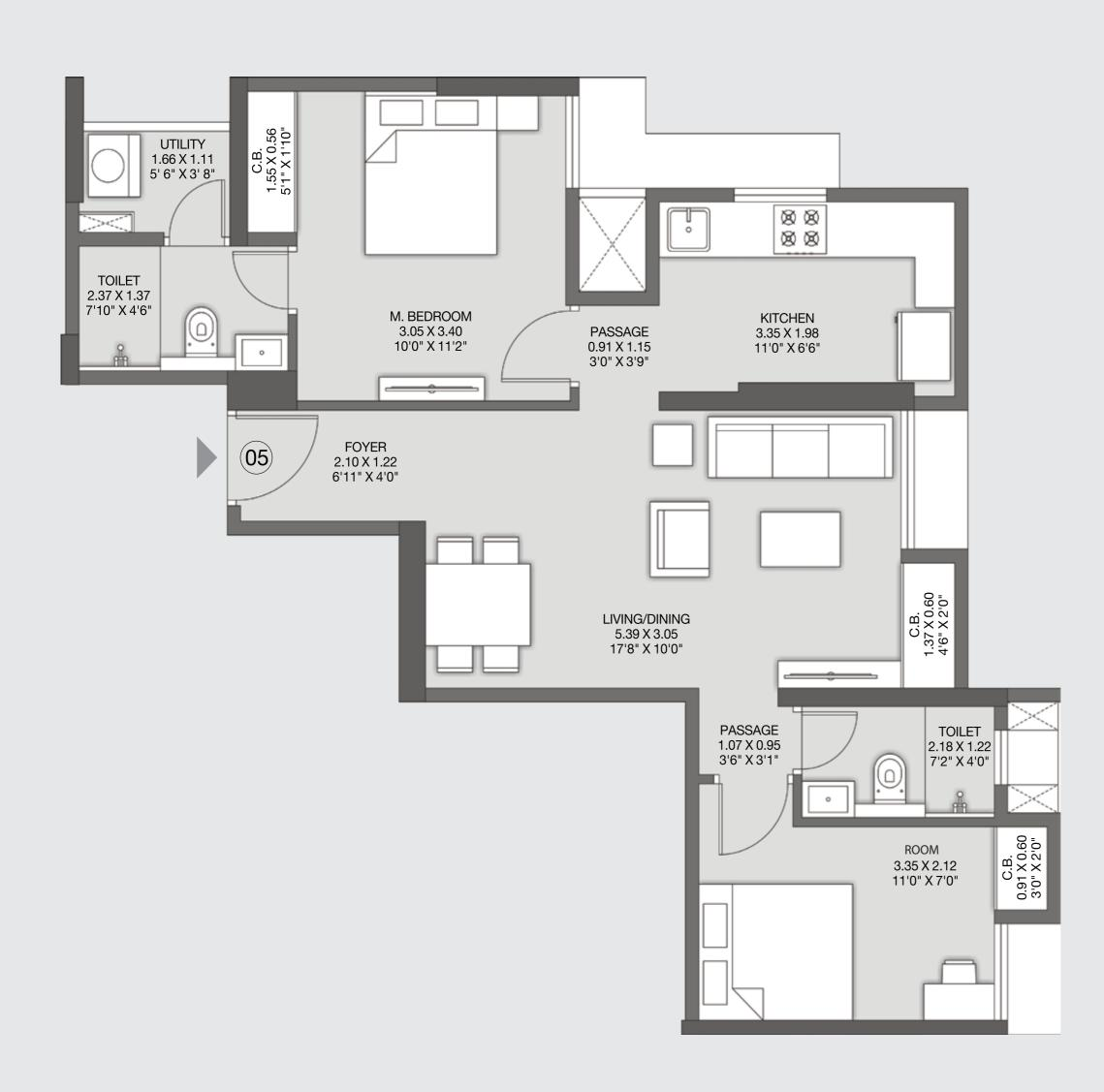
TOILET 2.32 X 1.37 7'8" X 4'6"



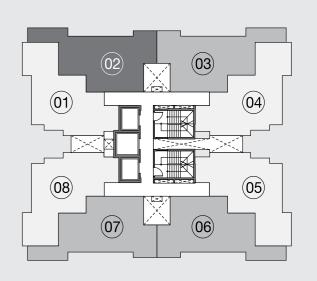




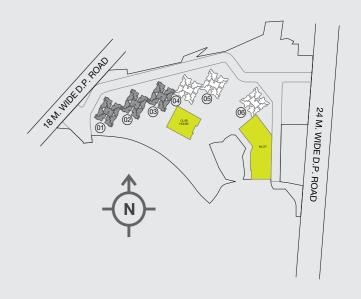




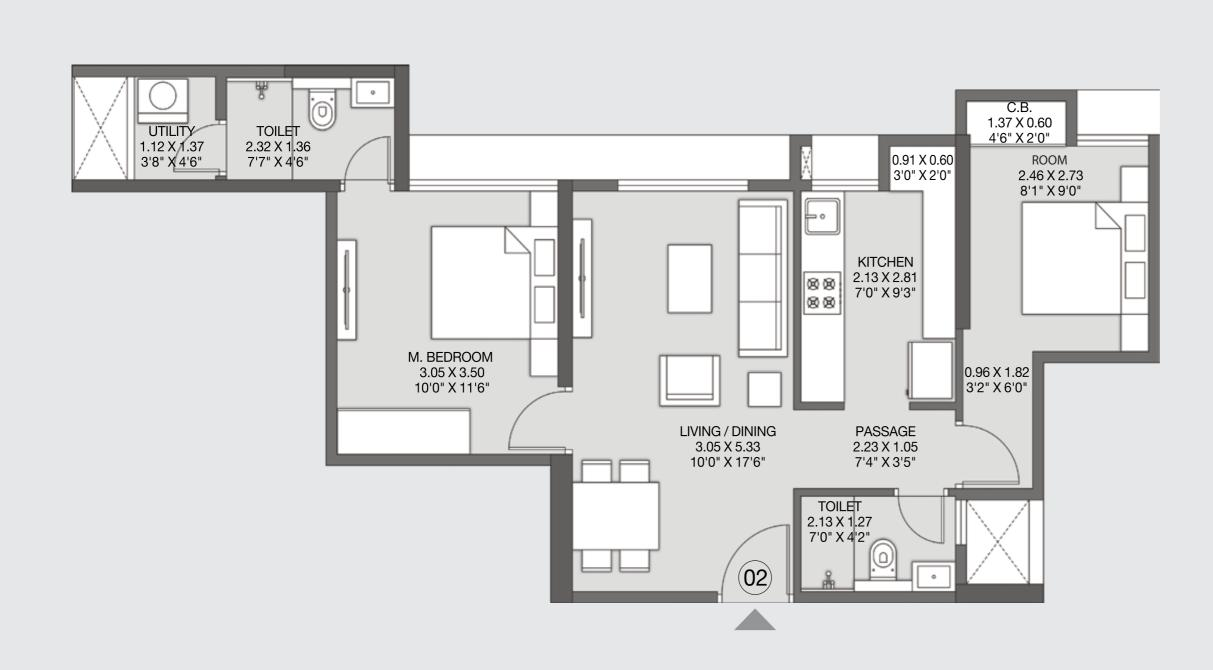
2 PREMIUM



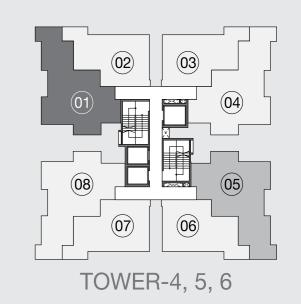
Tower-2

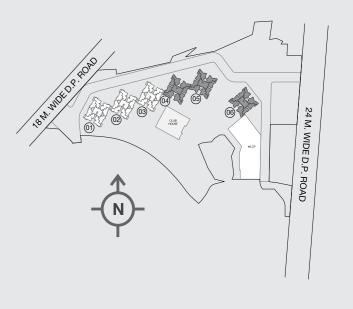




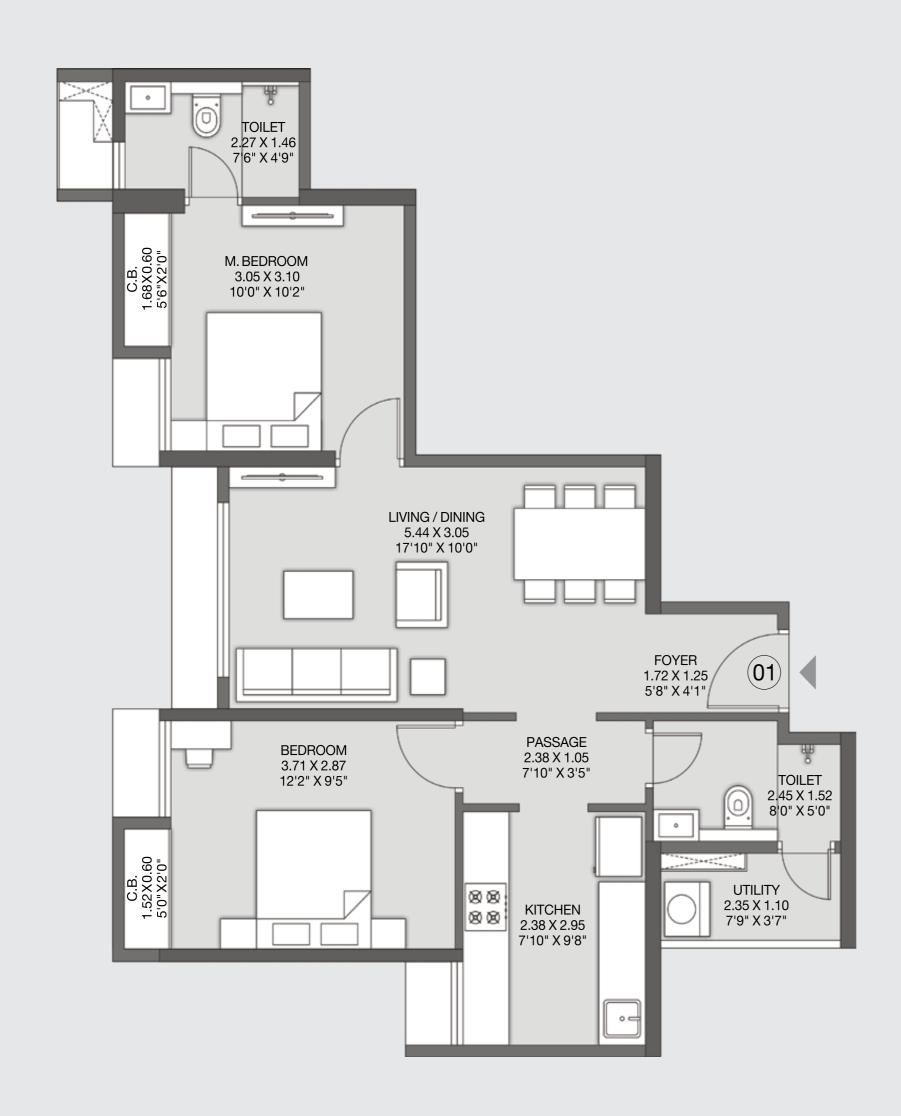












TOILET 2.27 X 1.46 7'6" X 4'9" M. BEDROOM 3.05 X 3.10 10'0" X 10'2" LIVING / DINING 5.44 X 3.05 17'10" X 10'0" FOYER 1.72 X 1.25 5'8" X 4'1" (04)

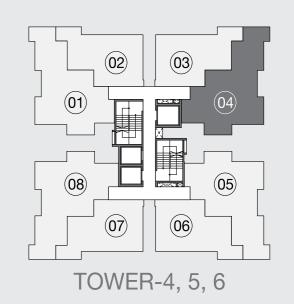
BEDROOM 3.71 X 2.87

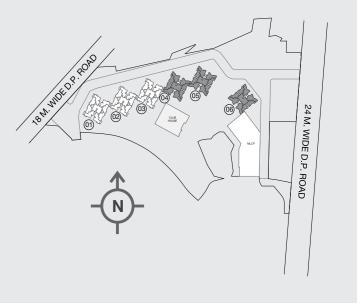
12'2" X 9'5"

C.B. 1.52 X 0.60 5'0" X 2'0"

GODREJ NIRVAAN THANE EXTENSIO N









88

Ø Ø

PASSAGE 2.38 X 1.05 7'10" X 3'5"

KITCHEN 2.38 X 2.95

7'10" X 9'8"

.

UTILITY

2.72 X 1.10 8'11" X 3'7"

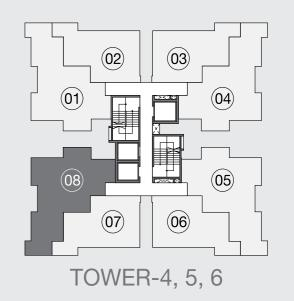
TOILET

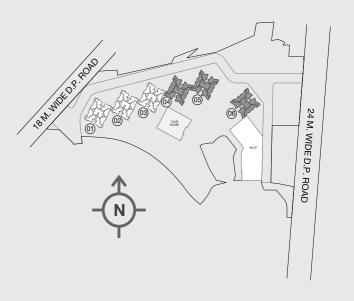
2.82 X 1.52 9'3" X 5'0"

KITCHEN 2.38 X 2.95 UTILITY 88 7'10" X 9'8" 2.87 X 1.10 8 8 9'5" X 3'7" **TOILET** 2.97 X 1.52 BEDROOM 9'9" X 5'0" PASSAGE 3.71 X 2.87 2.38 X 1.05 7'10" X 3'5" 12'2" X 9'5" FOYER 1.72 X 1.25 5'8" X 4'1" (08) LIVING / DINING 5.44 X 3.05 17'10" X 10'0" M. BEDROOM 3.05 X 3.10 10'0" X 10'2" TOILET 2.27 X 1.46 7'6" X 4'9"

GODREJ NIRVAAN THANE EXTENSIO N











1 BHK **B**

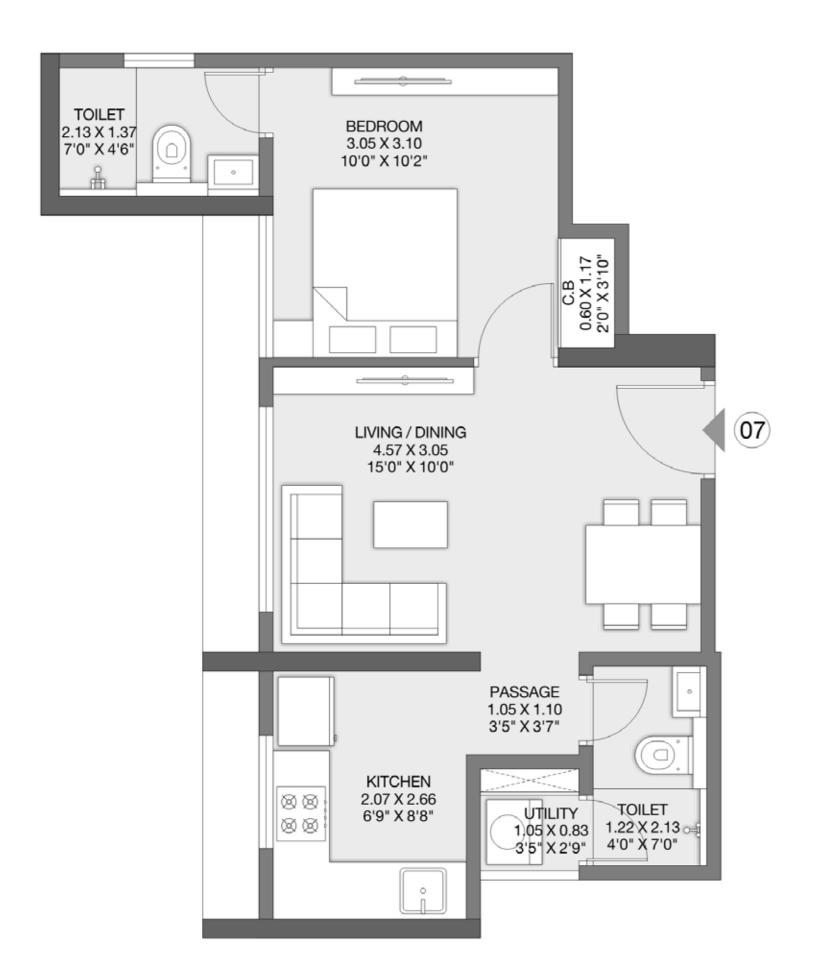
TYPICAL FLOOR PLAN



TOWER-1, 3







1 BHK A

TYPICAL FLOOR PLAN

